♦NB♦ NORGES BANK

Chapter 3 Demand and output

Executive Board June 200

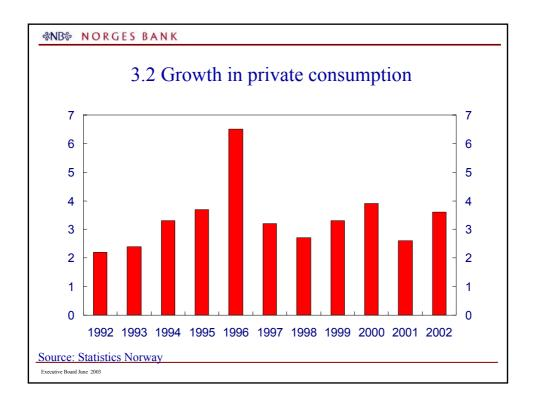
%NB% NORGES BANK

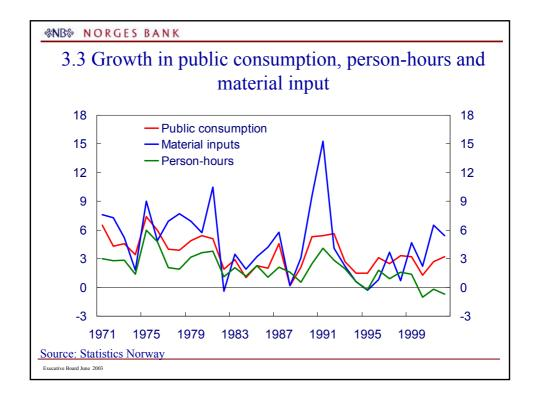
- Ikke offentlig -

3.1 Reviderte nasjonalregnskapstall for 2002

- Ingen overraskelser i de reviderte tallene
- Offentlig konsum er som ventet nedjustert
- Privat konsum er som ventet oppjustert
- Veksten i BNP for Fastlands-Norge var uendret på 1,3 prosent.

Executive Board June 2003



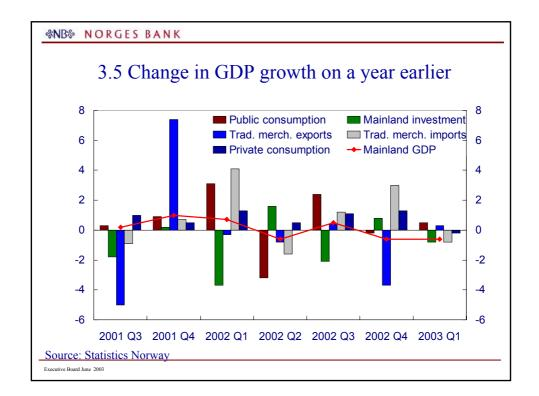


%NB% NORGES BANK

3.4 Preliminary national accounting figures for 2003 Q1

- Mainland GDP fell by 0.6 per cent in 2003 Q1, the same as in 2002 Q4
- In 2002 Q4, public consumption and exports pushed growth down
- In 2003 Q1, negative developments in private consumption and investment contributed to negative growth

Executive Board June 2003



&NR%	N	0	P	C	FS	 2	Δ	N	K

3.6 The national accounts

	Growth from 2002 Q1 to 2003 Q1	Growth from Q4 to Q1, seas. adj.	Overhang with zero growth for rest of year
Private consumption	2.7	-0.2	1.4
Public consumption	4.6	0.5	8.0
Gross mainland investment	-0.2	-0.8	-0.8
Trad. merchandise exports	-0.6	0.3	-2.5
Trad. merchandise imports	5.5	-0.8	1.6
Mainland GDP	1.8	-0.6	-0.8

Sources: Statistics Norway and Norges Bank

Executive Board June 2003

