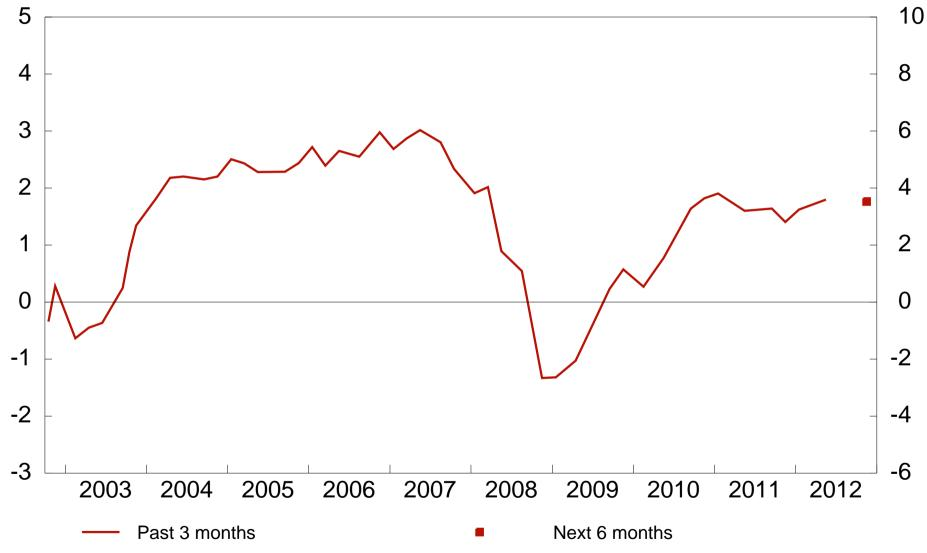
Norges Bank's regional network

Round 2012 2 - National charts (Interviews carried out 23 April through 15 May, 2012)

1.1 Output growth. Aggregated Past 3 months and 6 months ahead. Annualised Index¹, left-hand axis; per cent, right-hand axis

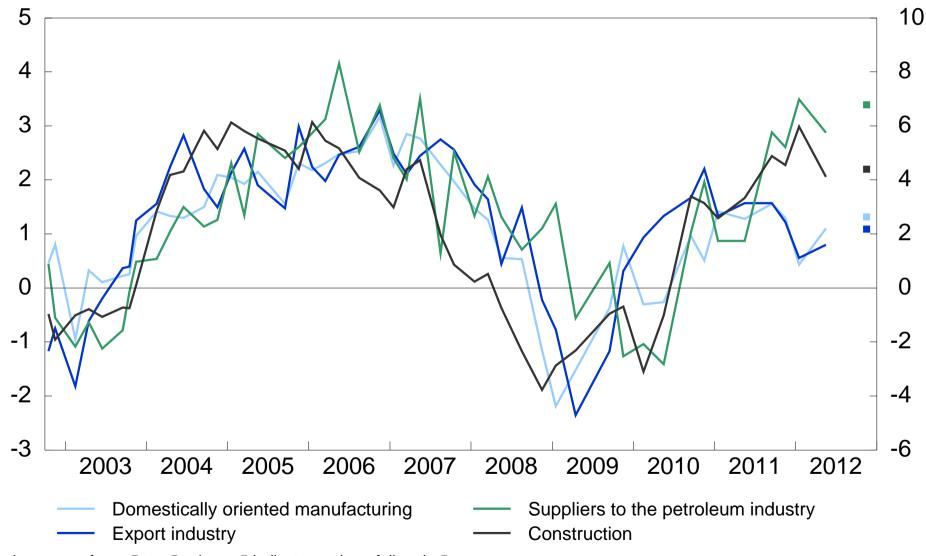


¹) The index ranges from -5 to +5, where -5 indicates a sharp fall and +5 indicates strong growth. See article 'Norges Bank's regional network: fresh and useful information' in Economic Bulletin 2/09 for further information.

Source: Norges Bank's regional network

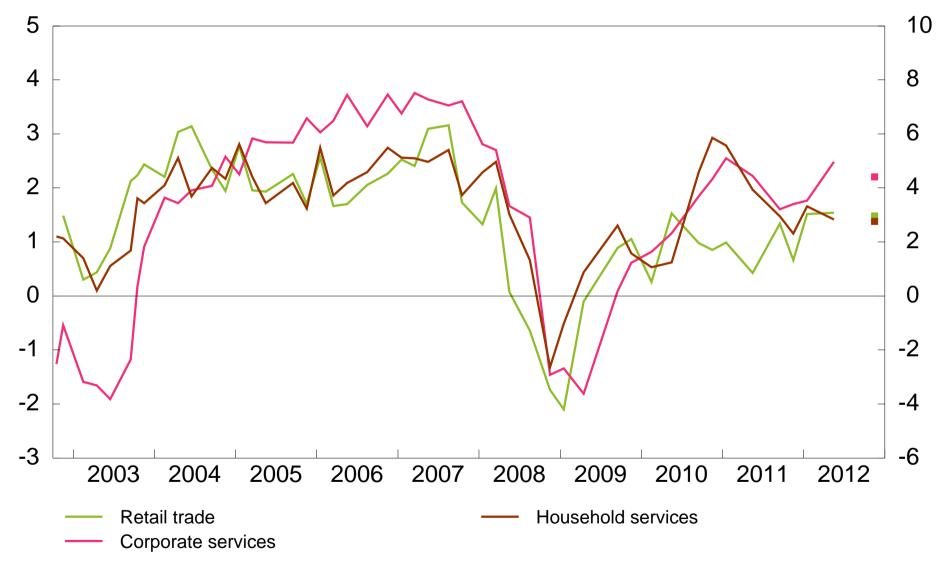
%NB[⊗] NORGES BANK

1.2 Output growth. Manufacturing and construction Past 3 months and 6 months ahead. Annualised Index¹, left-hand axis; per cent, right-hand axis



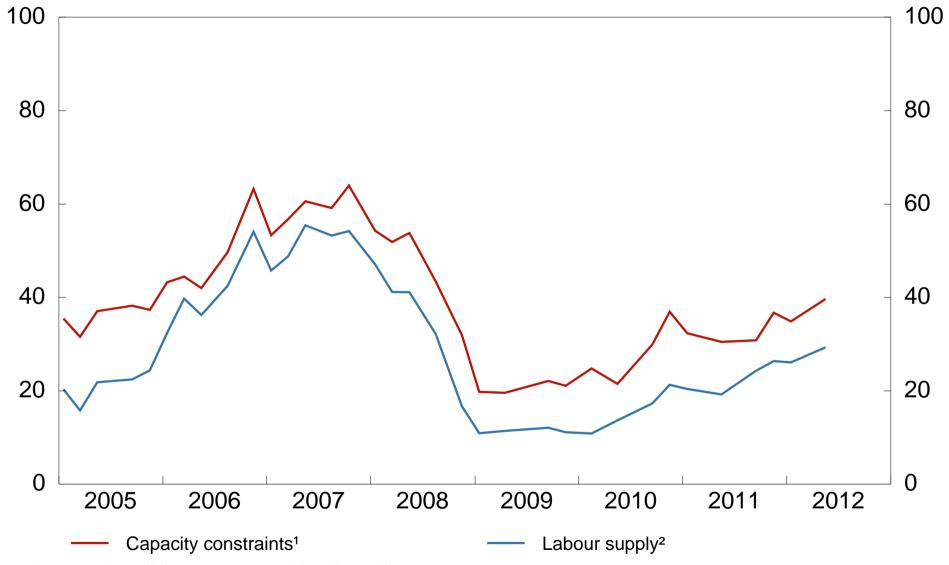
¹) The index ranges from -5 to +5, where -5 indicates a sharp fall and +5 indicates strong growth. See article 'Norges Bank's regional network: fresh and useful information' in Economic Bulletin 2/09 for further information.

1.3 Output growth. Retail trade and services Past 3 months and 6 months ahead. Annualised Index¹, left-hand axis; per cent, right-hand axis



¹) The index ranges from -5 to +5, where -5 indicates a sharp fall and +5 indicates strong growth. See article 'Norges Bank's regional network: fresh and useful information' in Economic Bulletin 2/09 for further information.

1.4 Capacity constraints and labour supply. Aggregated Per cent



¹) Share of contacts that will have some or considerable problems accommodating an increase in demand.

²) Share of contacts where production is constrained by labour supply.

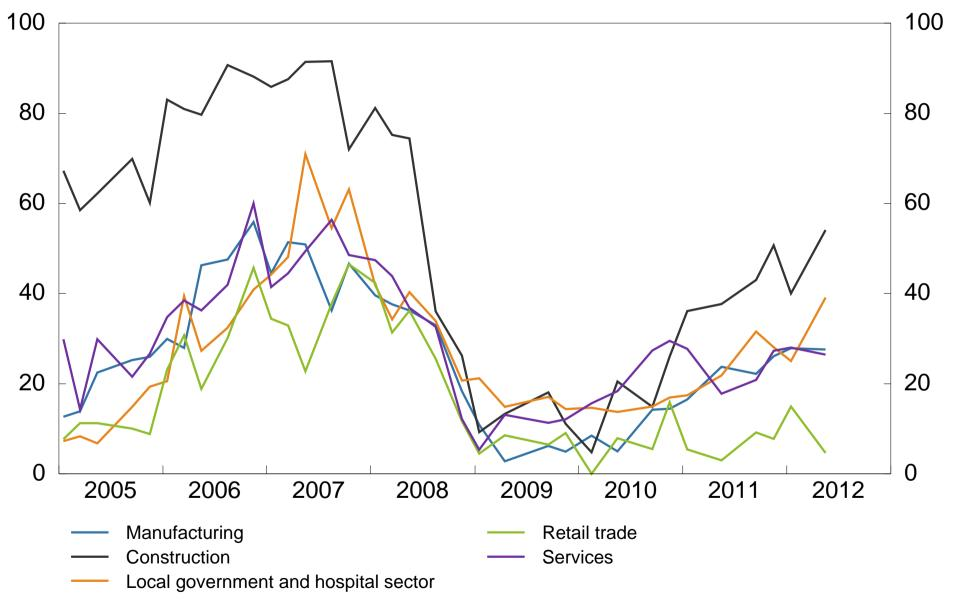
1.5 Capacity constraints¹. All sectors Per cent



¹) Share of contacts that will have some or considerable problems accommodating an increase in demand.

%NB% NORGES BANK

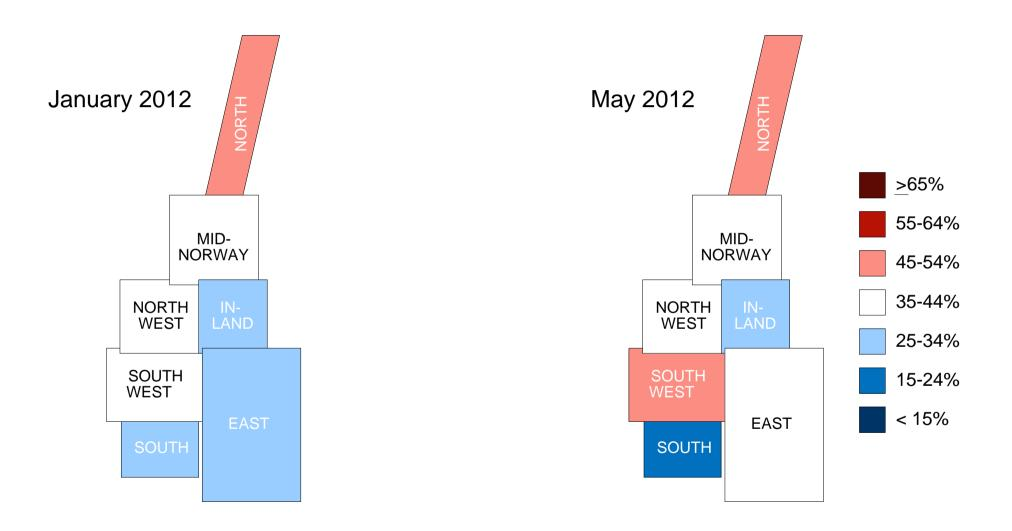
1.6 Labour supply¹. All sectors Per cent



¹) Share of contacts where production is constrained by labour supply.

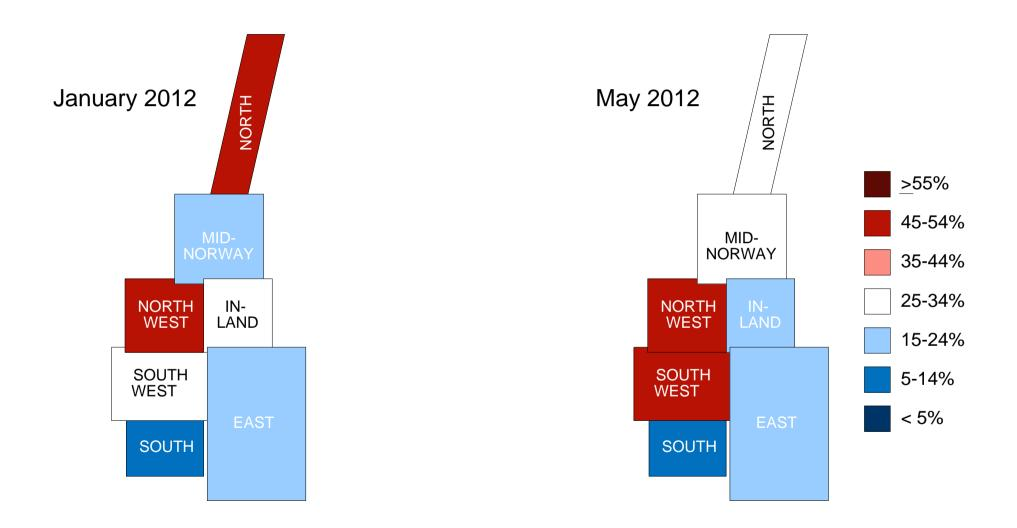
%NB[⊗] NORGES BANK

1.7 Capacity constraints. All regions. Aggregated Share of contacts that will have some or considerable problems accommodating an increase in demand



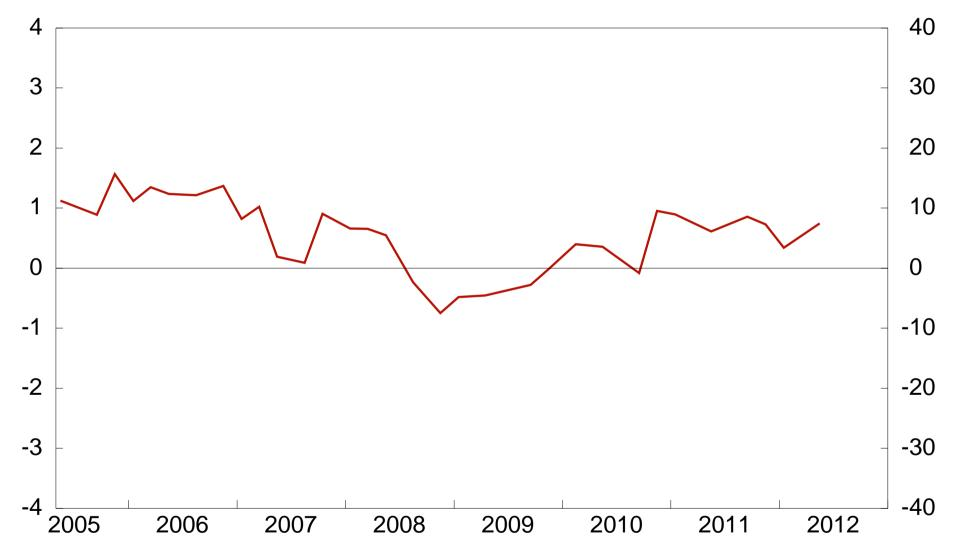
Source: Norges Bank's regional network

1.8 Labour supply. All regions. Aggregated Share of contacts where production is constrained by labour supply



Source: Norges Bank's regional network

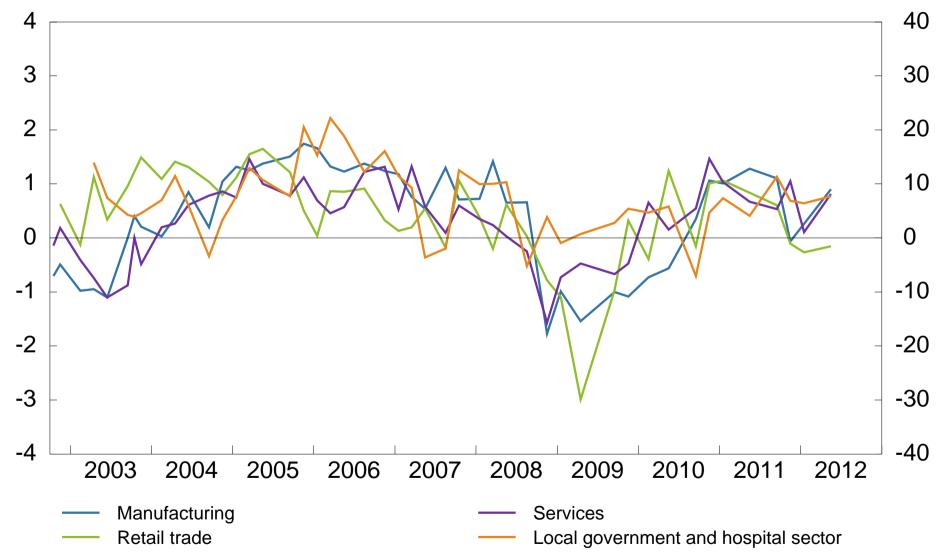
1.9 Investment growth. Aggregated Expected change in investments 12 months ahead Index¹, left-hand axis; per cent, right-hand axis



¹) The index ranges from -5 to +5, where -5 indicates a sharp fall and +5 indicates strong growth. See article 'Norges Bank's regional network: fresh and useful information' in Economic Bulletin 2/09 for further information.

%NB% NORGES BANK

1.10 Investment growth. All sectors Expected change in investments 12 months ahead Index¹, left-hand axis; per cent, right-hand axis



¹) The index ranges from -5 to +5, where -5 indicates a sharp fall and +5 indicates strong growth. See article 'Norges Bank's regional network: fresh and useful information' in Economic Bulletin 2/09 for further information.

Source: Norges Bank's regional network

%NB[⊗] NORGES BANK

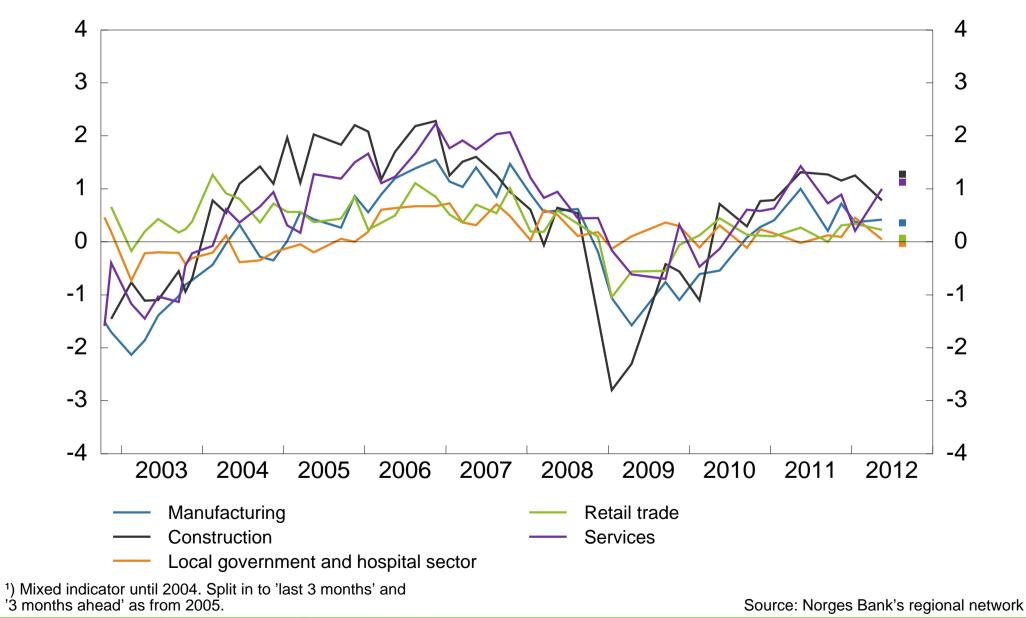
1.11 Employment growth. Aggregated Past 3 months and 3 months ahead¹ Per cent



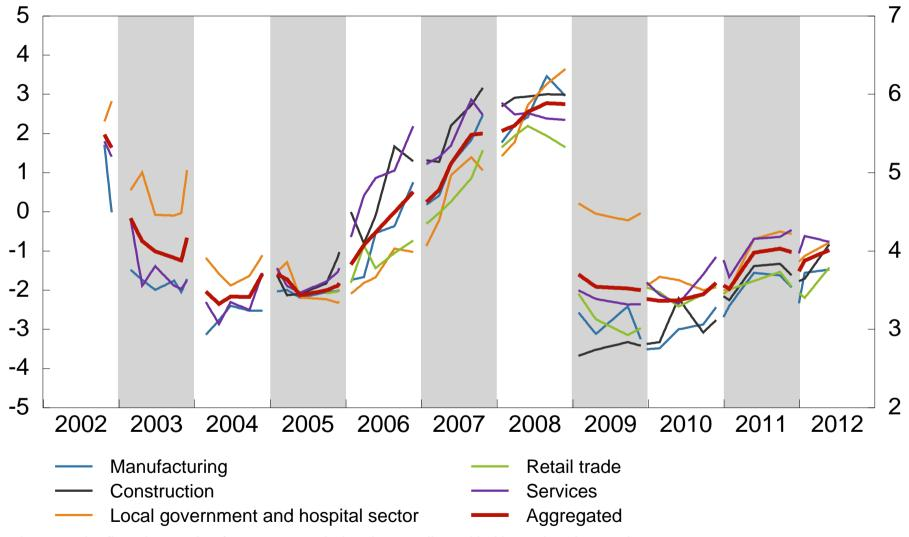
%NB% NORGES BANK

12

1.12 Employment growth. All sectors Past 3 months and 3 months ahead¹ Per cent



1.13 Annual wage growth. Aggregated and all sectors Contacts' estimates for each year¹ Index² - lefthand axis, per cent - righthand axis

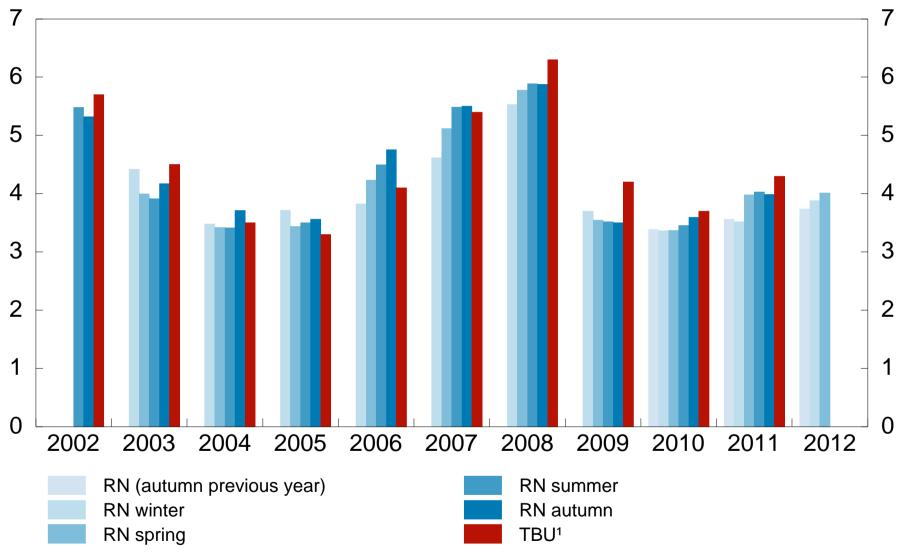


¹) Starting in 2010, the first observation for wage growth has been collected in November the previous year.

²) The index ranges from -5 to +5.

See article 'Norges Bank's regional network: fresh and useful information' in Economic Bulletin 2/09 for further information.

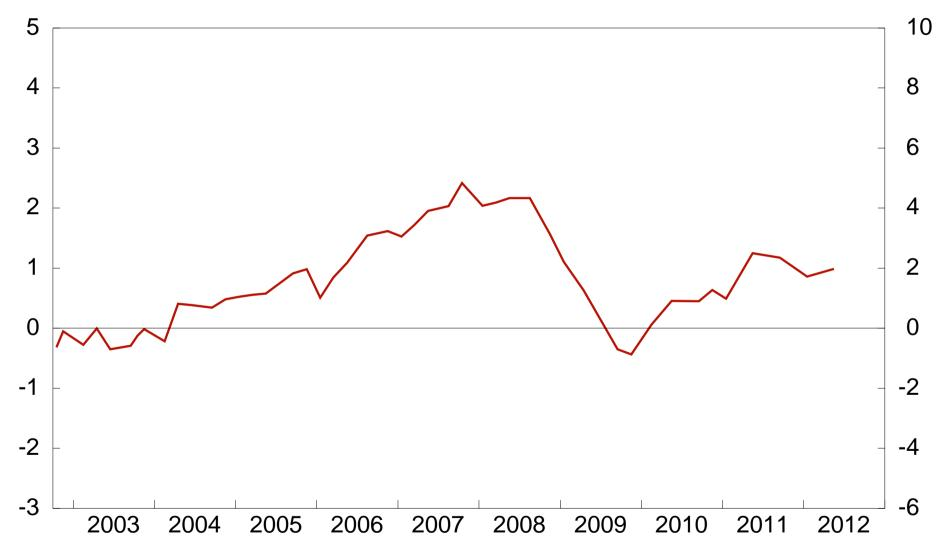
1.14 Annual wage growth. Aggregated Technical reporting committee on income settlements (TBU) compared to contacts' estimates (RN). Per cent



¹)For 2010: Wage growth for employees at enterprises affiliated to an employer organisation and in the public administration including the health trusts.

≪NB≫ NORGES BANK

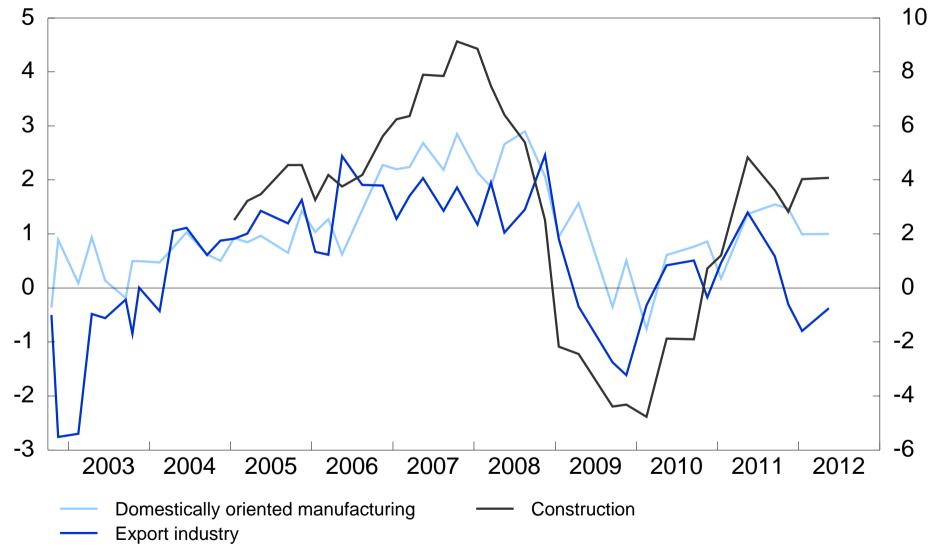
1.15 Selling prices. Aggregated Change past 12 months Index¹, left-hand axis; per cent, right-hand axis



¹) The index ranges from -5 to +5, where -5 indicates a sharp fall and +5 indicates strong growth. See article 'Norges Bank's regional network: fresh and useful information' in Economic Bulletin 2/09 for further information.

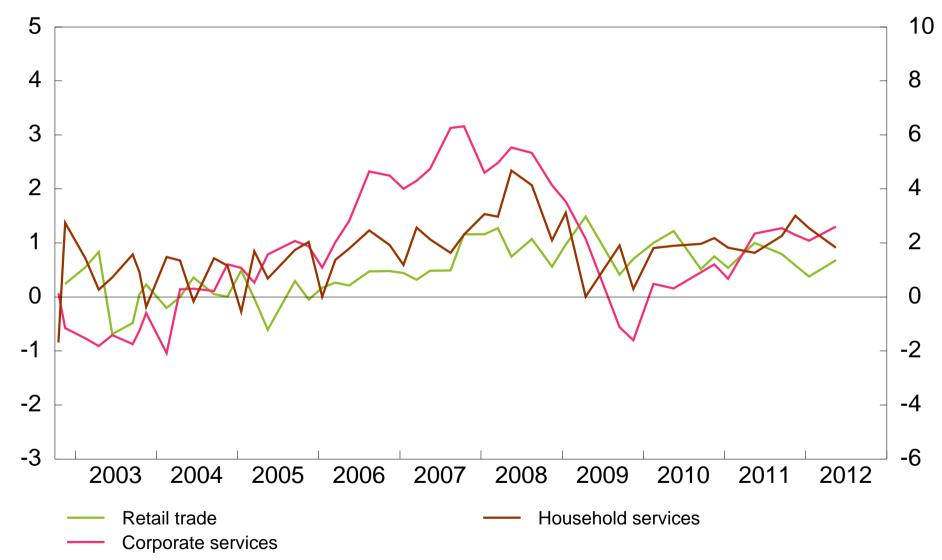
Source: Norges Bank's regional network

1.16 Selling prices. Manufacturing and construction Change past 12 months Index¹, left-hand axis; per cent, right-hand axis



¹) The index ranges from -5 to +5, where -5 indicates a sharp fall and +5 indicates strong growth. See article 'Norges Bank's regional network: fresh and useful information' in Economic Bulletin 2/09 for further information.

1.17 Selling prices. Retail trade and services Change past 12 months Index¹, left-hand axis; per cent, right-hand axis



¹) The index ranges from -5 to +5, where -5 indicates a sharp fall and +5 indicates strong growth. See article 'Norges Bank's regional network: fresh and useful information' in Economic Bulletin 2/09 for further information.

%NB≫ NORGES BANK

1.18 Selling prices 12 months ahead. Aggregated Expected change in price growth. Diffusion index¹



¹) Share that expects higher price growth + (1/2 * share that expects unchanged price growth).

Source: Norges Bank's regional network

1.19 Selling prices 12 months ahead. Business and household sector Expected change in price growth. Diffusion index¹



¹) Share that expects higher price growth + (1/2 * share that expects unchanged price growth).

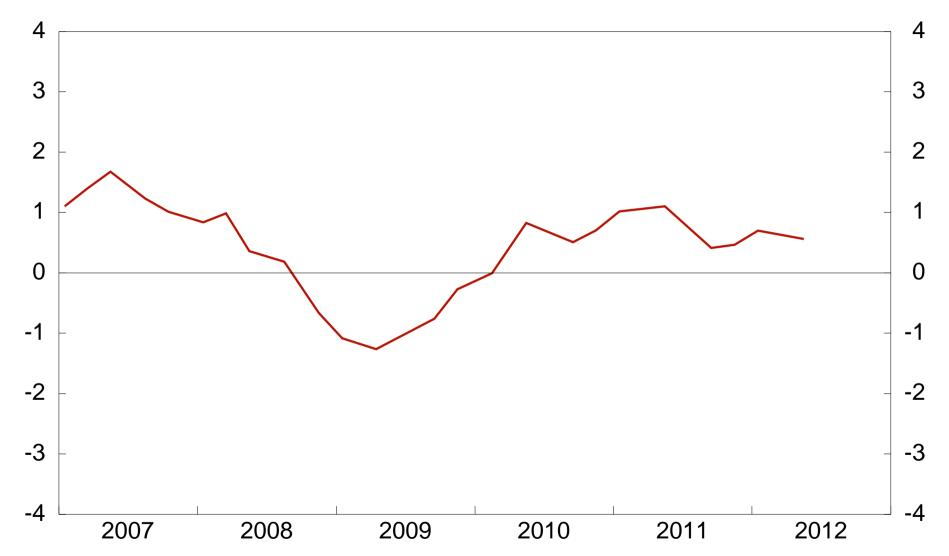
²) Manufacturing, construction, corporate services.

³) Retail trade, household services.

%NB[⊗] NORGES BANK

1.20 Profitability. Aggregated

Change in operating margins past 3 months compared to same period a year earlier. Index¹



¹) The index ranges from -5 to +5, where -5 indicates a sharp fall and +5 indicates strong growth. See article 'Norges Bank's regional network: fresh and useful information' in Economic Bulletin 2/09 for further information.

%NB% NORGES BANK