
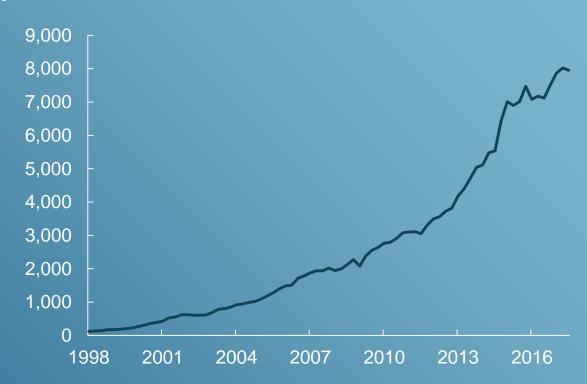


A large fund- 8 000 billion

GPFG. In billions of NOK



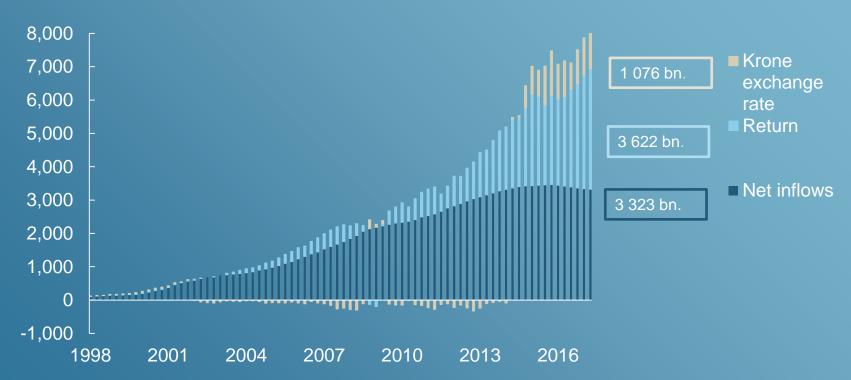


Source: Norges Bank



A large fund


GPFG. In billions of NOK1)







Governance structure



Return on the GPFG and benchmark index



¹⁾ Equities, fixed income and real estate. 2) Benchmark index for equities and fixed income investments 3) At June 30 2017 Sources: Bloomberg Barclays Indices, FTSE and Norges Bank



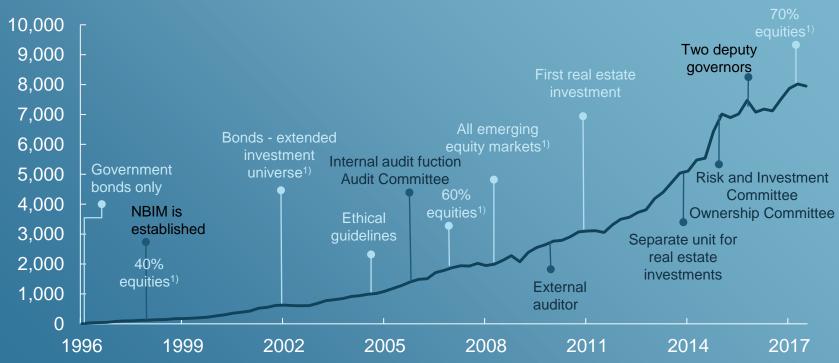
Asset allocation – GPFG, CPPIB and GIC

	GPFG	СРРІВ	GIC
Public equity	65	37	44
Bonds	32	22	40
Real estate	3	13	7
Private equity		18	9
Infrastructure		10	



Evolution of strategy and governance structure over time

GPFG. In billions of NOK



¹⁾ Timing of strategy decisions 2) FTSE Global All Cap Source: Norges Bank



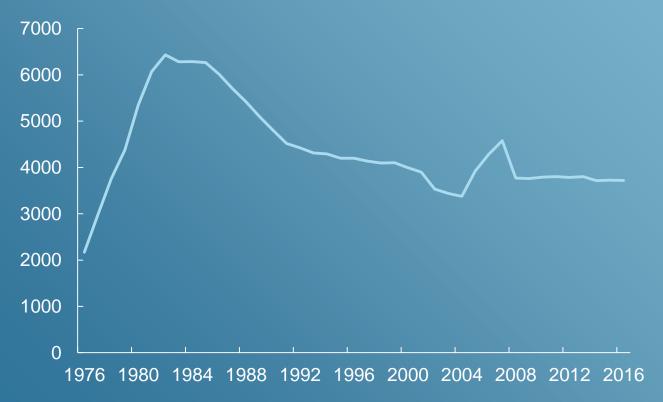
Important considerations for the future

- Objective of investment management
 - avoid multiple objectives
- Division of responsibility in the governance model
 - clear division of roles and responsibilities
- Board composition
 - expertise in finance and investment management and a clear understanding of the fund's role in the Norwegian economy and Norway's economic policy
- Cost-effective investment management
 - a single manager generates economies of scale



The Alberta Heritage Savings Trust Fund

Real value. In millions of Canadian dollars



Source: The Alberta Heritage Savings Trust Fund Annual Report 2016-2017 and Statistics Canada

