### NORGES BANK'S REGIONAL NETWORK

SURVEY 4/2021 - SPECIAL TOPIC
"CAPACITY CONSTRAINTS AND COST PRESSURES"

Interviews were primarily conducted in the period 25 October – 11 November



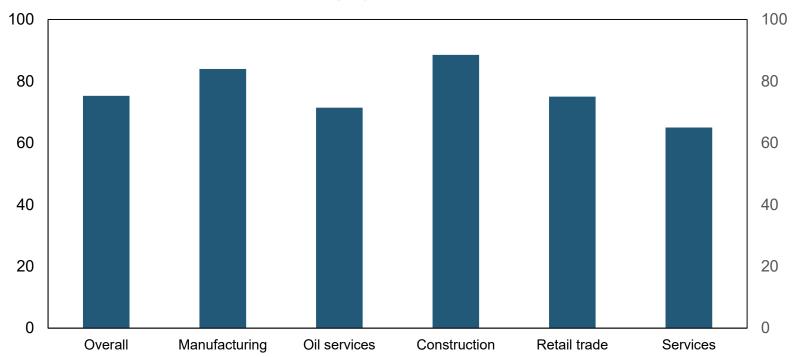
#### **About the sample**

- 271 enterprises responded to special topic questions
- Only private sector enterprises (number in parentheses):
  - Manufacturing (75)
  - Oil services (21)
  - Construction (35)
  - Retail trade (40)
  - Services (100)



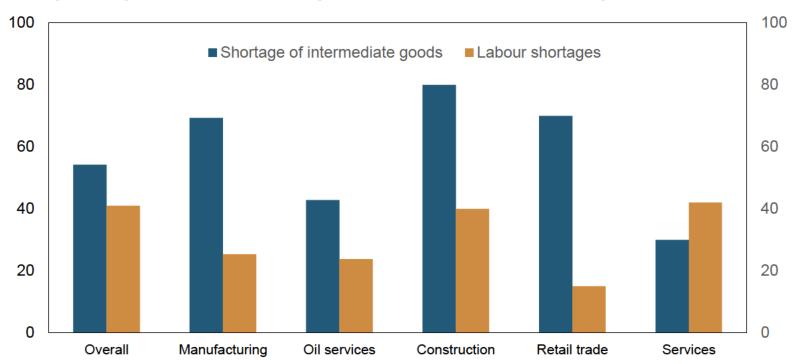
# Chart 1 – Are capacity constraints greater than before the Covid-19 pandemic?

Shares of enterprises responding "yes". Percent



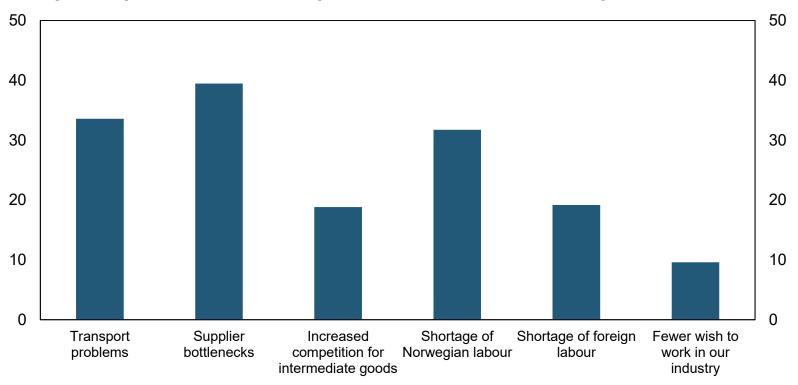


# Chart 2 – Which capacity constraints have increased through the pandemic?





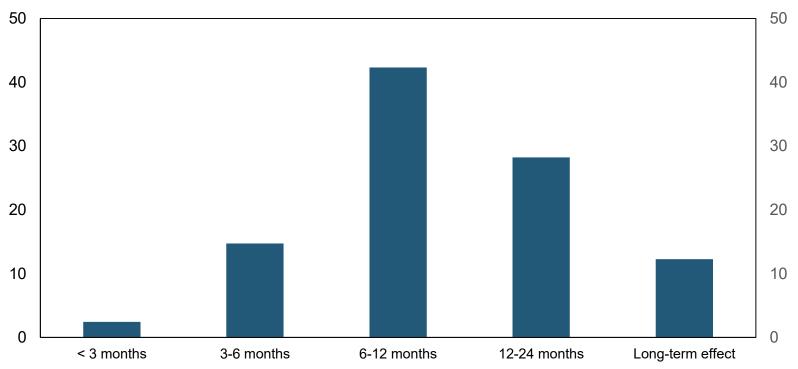
## Chart 3 – Which capacity constraints have increased through the pandemic?





### Chart 4 – When do you expect any unusual capacity constraints in the value chain to normalise?

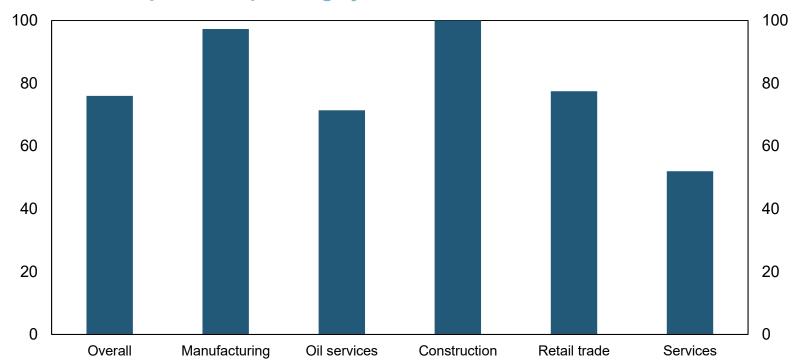
Shares of enterprises that have reported capacity constraints. Percent





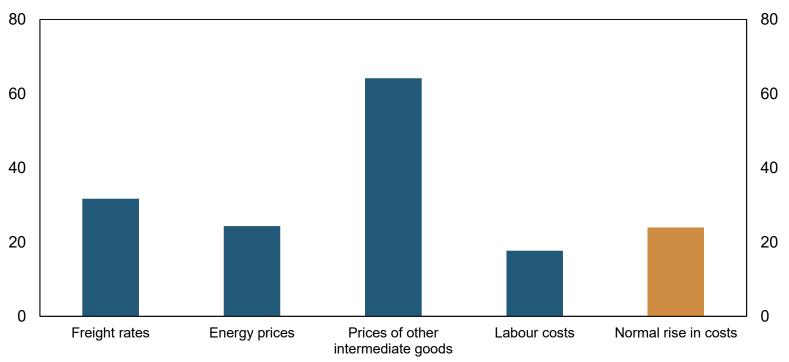
#### **Chart 5 – Are costs increasing more than usual?**

Share of enterprises responding "yes". Percent





#### Chart 6 – Which costs are increasing more than usual?





### Chart 7 – How are you dealing with the extraordinary rise in costs?

