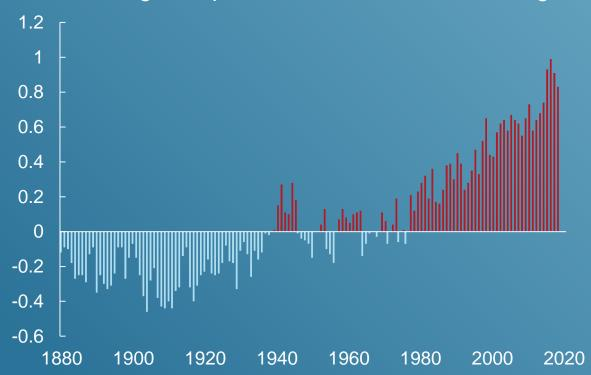


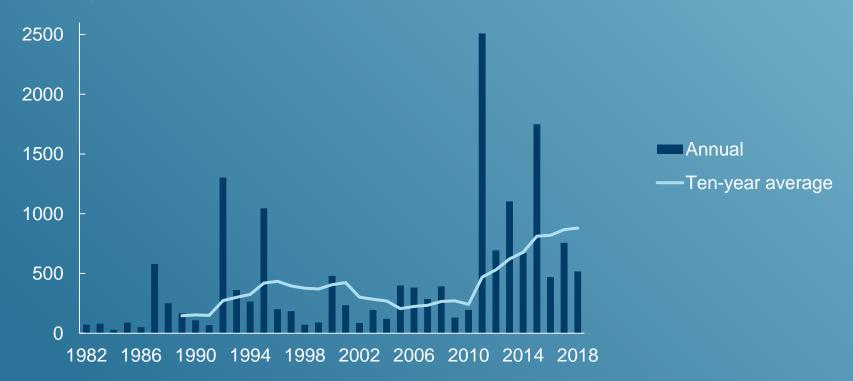
The temperature is rising

Global average temperature. Deviation from average 1900-2000.



Insurance payouts after natural disasters

Norway. In millions of NOK





Quarterly growth in Norway, autumn 2018

Contribution to growth from agricultural and electricity production. Percentage





Prices for European CO₂ emission allowances

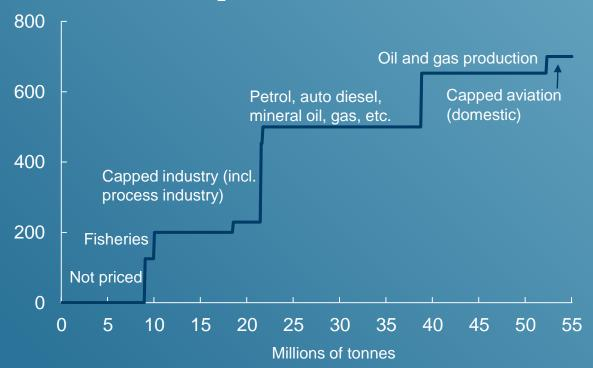
In EUR





Carbon pricing in Norway

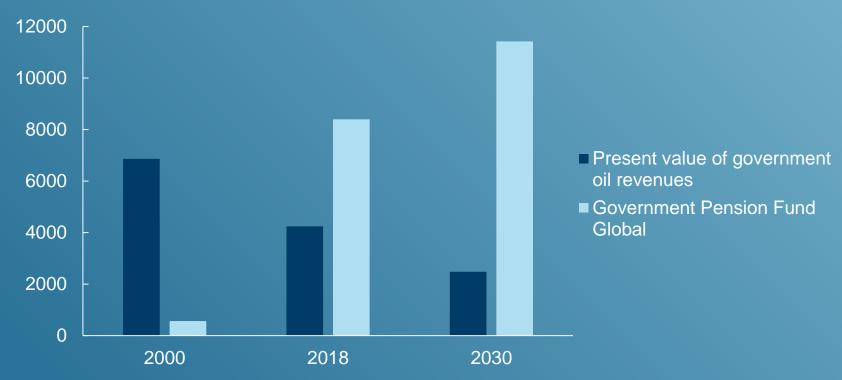
NOK per tonne. CO₂ equivalents. 2016





From oil in the ground to financial wealth

In billions of 2018 NOK





Price-to-book ratio in the stock market

FTSE Global All Cap excl. emerging markets





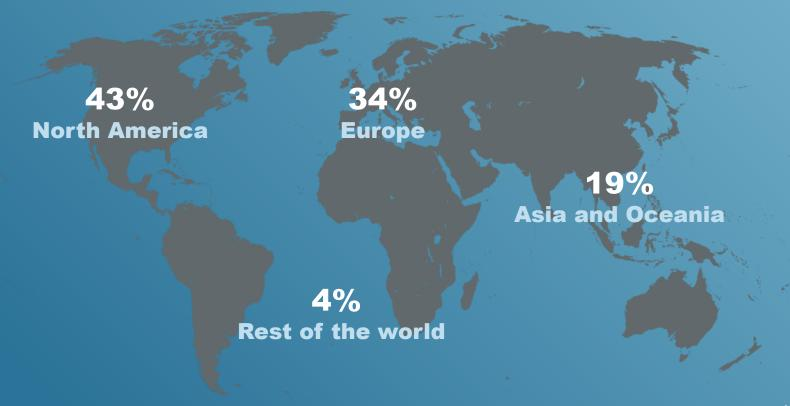
DNB's oil-related exposures

As a percentage of exposure at default (EAD)1)





Invested in more than 9 000 companies in 73 countries



Environment-related mandates



Clean energy



Alternative fuels



Natural resource management





