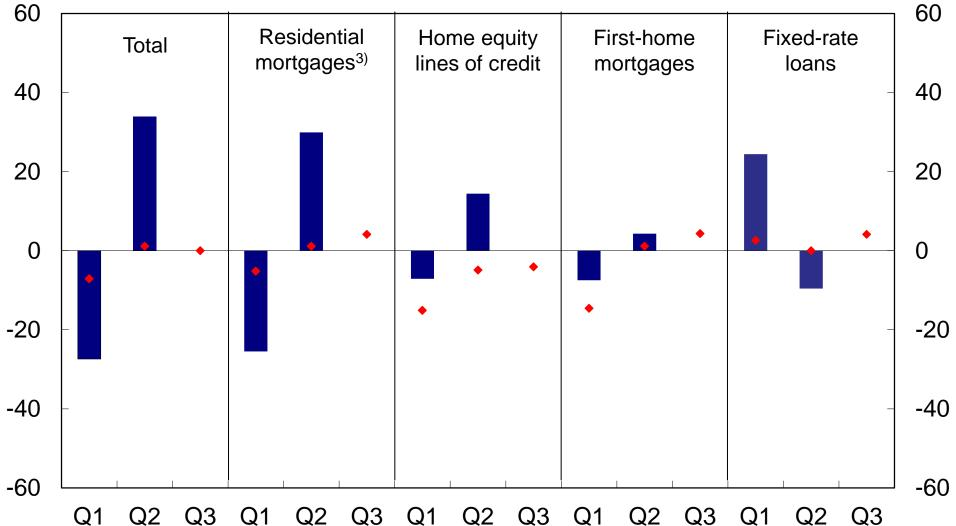
Norges Bank's Survey of Bank Lending

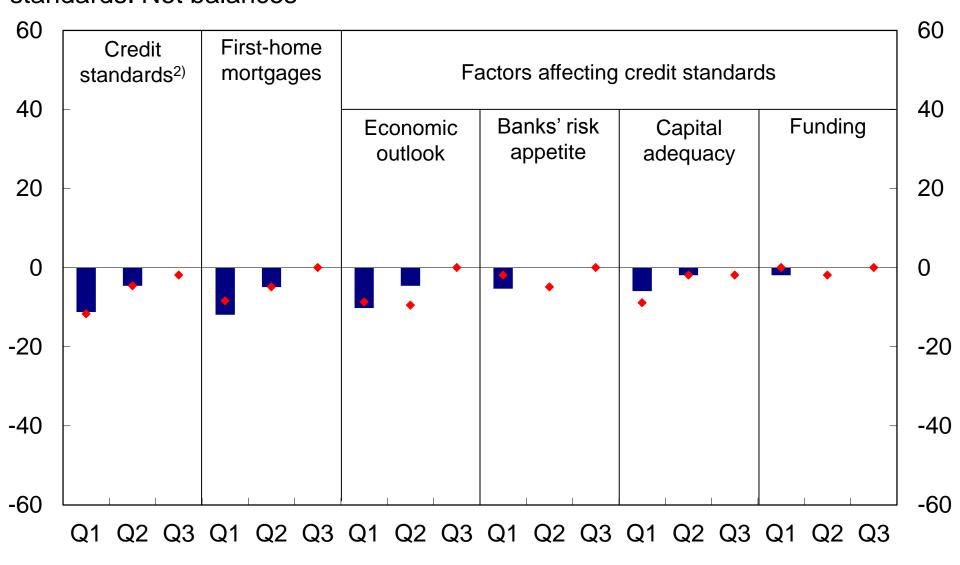
2016 Q2

Chart 1 Household credit demand. Net balances^{1), 2)}



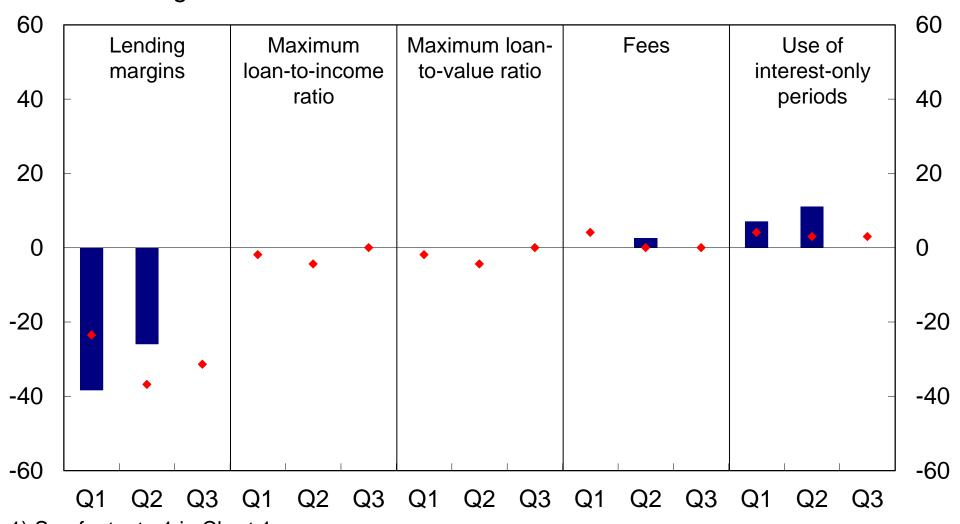
- 1) Net balances are calculated by weighting together the responses in the survey. The blue bars show reported developments for the relevant quarter. The red diamonds show expected developments for that quarter. As from 2015 Q2, there are nine banks in the sample and the weights are based on market shares in 2014.
- 2) Negative net balances denote falling demand.
- 3) Repayment loans secured on dwellings.

Chart 2 Change in credit standards for households. Factors affecting credit standards. Net balances¹⁾



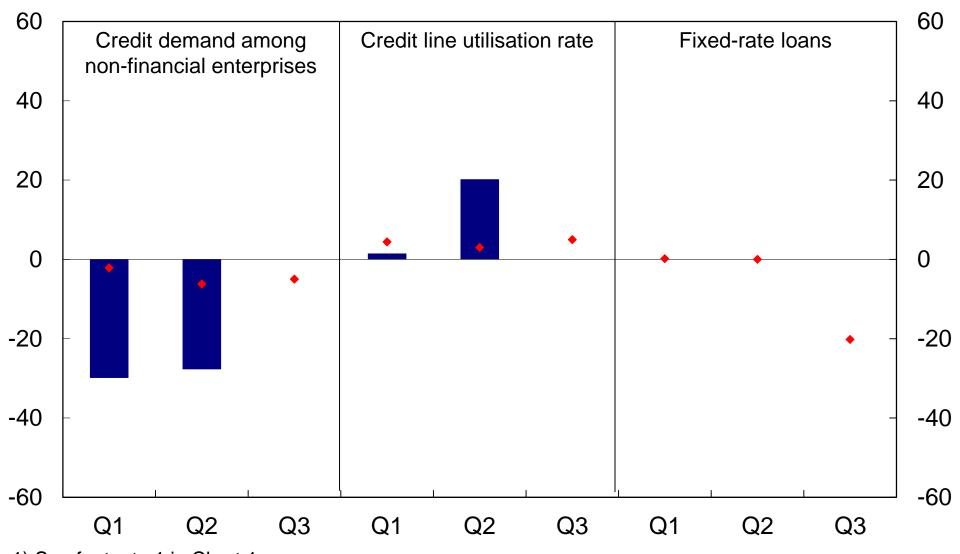
- 1) See footnote 1 in Chart 1.
- 2) Negative net balances denote tighter credit standards.

Chart 3 Change in loan conditions for households. Net balances^{1), 2)}



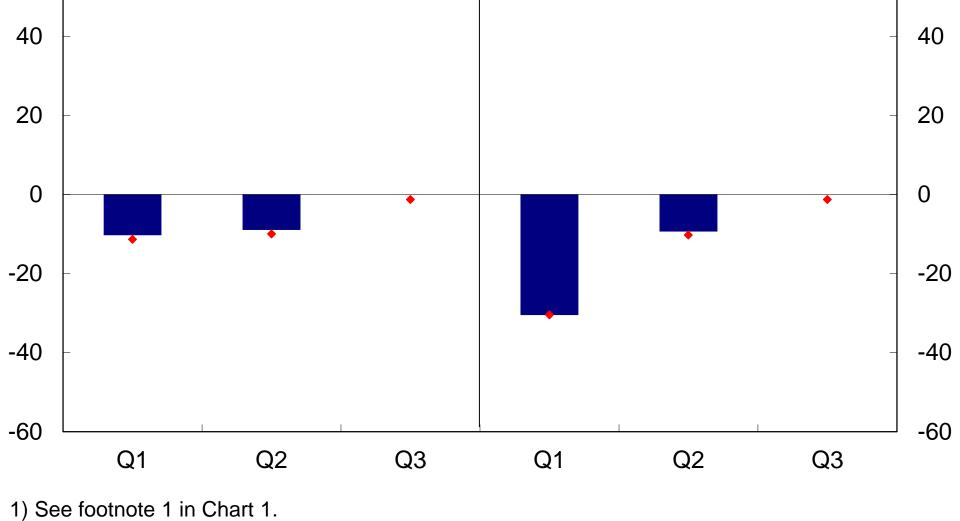
- 1) See footnote 1 in Chart 1.
- 2) Positive net percentage balances for lending margins denote higher lending margins. Positive net percentage balances for lending margins and fees denote tighter credit standards. Negative net percentage balances for maximum LTI ratio, maximum LTV ratio and use of interest-only periods denote tighter credit standards.

Chart 4 Credit demand among non-financial enterprises and credit line utilisation rate. Net balances^{1), 2)}



- 1) See footnote 1 in Chart 1.
- 2) Positive net percentage balances denote increased demand or increased credit line utilisation rate. Source: Norges Bank

Chart 5 Change in credit standards for non-financial enterprises. Net balances1), 2)



60

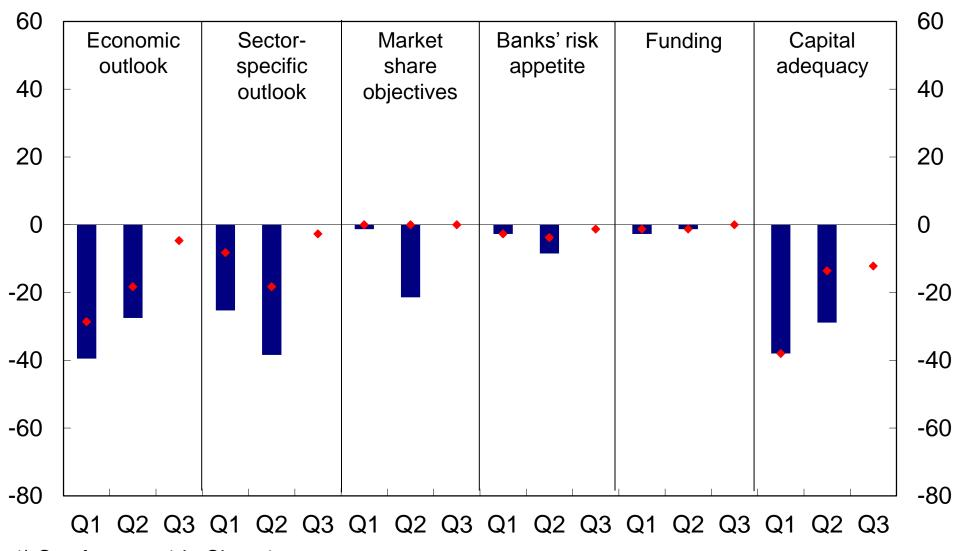
Commercial real estate

2) Negative net balances denote tighter credit standards.

Total

60

Chart 6 Factors affecting credit standards for non-financial enterprises. Net balances^{1), 2)}

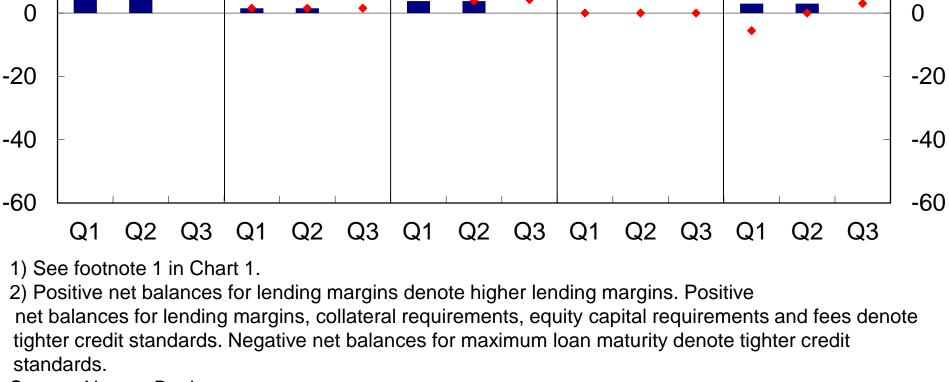


- 1) See footnote 1 in Chart 1.
- 2) Negative net balances denote tighter credit standards.

Chart 7 Change in loan conditions for non-financial enterprises. Net balances^{1), 2)}

Collateral

requirements



Equity capital

requirements

Maximum loan

maturity

80

60

40

20

Use of

interest-only

periods

Source: Norges Bank

80

60

40

20

Lending

margins