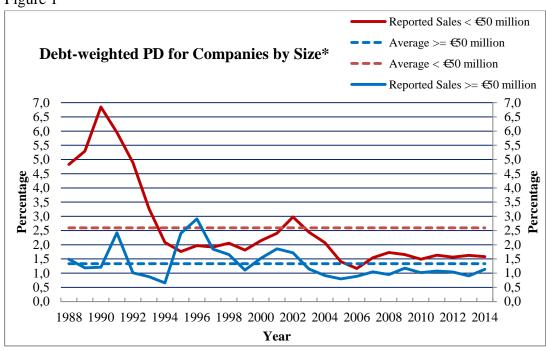




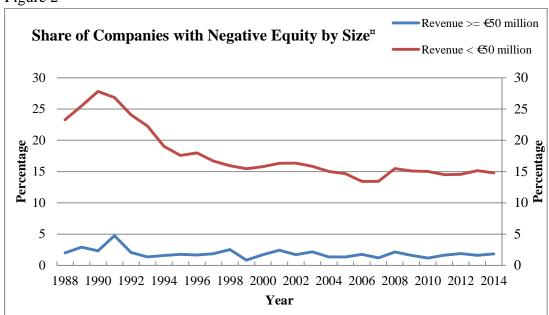
## **ATTACHMENT**

Figure 1



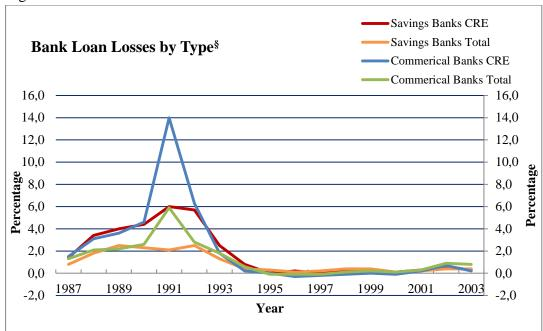
<sup>\*</sup> Source: Sebra. Debt-weighted PD of companies analysed by size, consisting of all industries in Norway excluding financial sector and oil companies.

Figure 2



¤ Source: Sebra. Percentage share of companies analysed by size, consisting of all industries in Norway excluding financial sector and oil companies.

Figure 3



§ Source: Norges Bank and Finanstilsynet. Norwegian loan losses as a percent of lending by bank type (savings or commercial) and loan type (commercial real estate (CRE) or total portfolio).